# Texas Wildlife Information Management Services (TWIMS)

Deer Breeder Permits and Herd Tracking Instruction Manual

https://apps.tpwd.state.tx.us/privatelands

Texas Parks and Wildlife Department

4200 Smith School Rd.

Austin, TX 78744



### Tips for Using This Instruction Manual

- 1. All topics listed in the Table of Contents are "linked" to the main document. To jump to a specific set of instructions, simply click on the topic listed in the Table of Contents.
- 2. Screen shots of TWIMS are used throughout the manual to help guide customers to certain areas of the screen. Please look for these red circles that highlight specific buttons or links referred to in the instruction manual.

## **TABLE OF CONTENTS**

#### Click on a topic to jump to that page

#### Login and Personal Information:

Login to TWIMS 4
Reset Forgotten Password5
Change Password
Update Contact Information7
Facility Information:
View Facility Information
Transfer Permits:
View All Transfer Permit Records for Your Facility(s)
Search for a Specific Transfer Permit12
Request to Activate a Transfer Permit
Accept or Decline a Transfer Permit 18-20
Print a Copy of a Transfer Permit
Edit Deer List for a Transfer Permit
Complete a Transfer Permit
Cancel a Transfer Permit
Harvest Report and CWD Testing:
Submit Harvest Log and CWD Test Results for a Release Site

#### LOGIN AND PERSONAL INFORMATION

#### Log in to TWIMS:

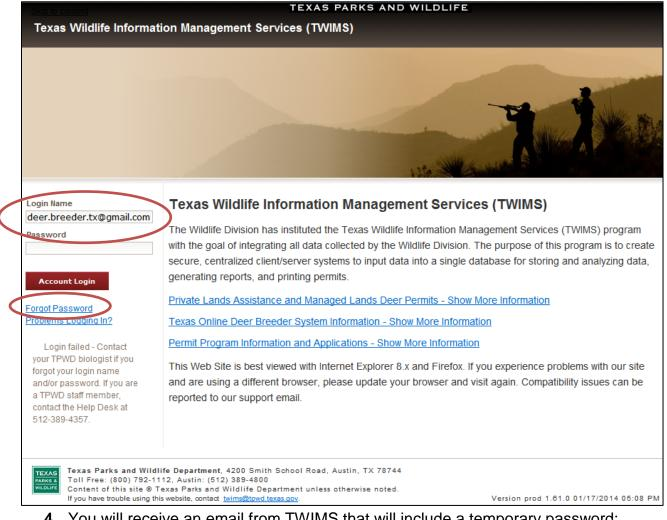
- 1. Visit <u>https://apps.tpwd.state.tx.us/privatelands</u>
- 2. Enter the email address you have registered with TPWD for your login name. Use all lower case letters when typing your login name. Make sure no spaces are accidentally entered anywhere in the "Login Name" box.
- **3.** Type your current password in the space provided. Your password is case sensitive and must be entered exactly as it was created.
- 4. Click "Account Login."

Skip to content	TEXAS PARKS AND WILDLIFE
Texas Wildlife Informa	on Management Services (TWIMS)
Login Name	Texas Wildlife Information Management Services (TWIMS)
Password Account Login	The Wildlife Division has instituted the Texas Wildlife Information Management Services (TWIMS) program with the goal of integrating all data collected by the Wildlife Division. The purpose of this program is to create secure, centralized client/server systems to input data into a single database for storing and analyzing data, generating reports, and printing permits.
Forgot Paseword	Private Lands Assistance and Managed Lands Deer Permits - Show More Information
Problems Logging In?	Texas Online Deer Breeder System Information - Show More Information
	Permit Program Information and Applications - Show More Information
	This Web Site is best viewed with Internet Explorer 8.x and Firefox. If you experience problems with our site and are using a different browser, please update your browser and visit again. Compatibility issues can be reported to our support email.
Toll Free: (800) 792-1 WILDLIFE Content of this site @	fe Department, 4200 Smith School Road, Austin, TX 78744 12, Austin: (512) 389-4800 exas Parks and Wildlife Department unless otherwise noted. swebsite, contact <u>twims@tpwd.texas.gov</u> . Version prod 1.59.0 10/22/2013 01:28 Pl

5. If login fails, check that your email address and password are correctly entered.

#### **Reset Forgotten Password:**

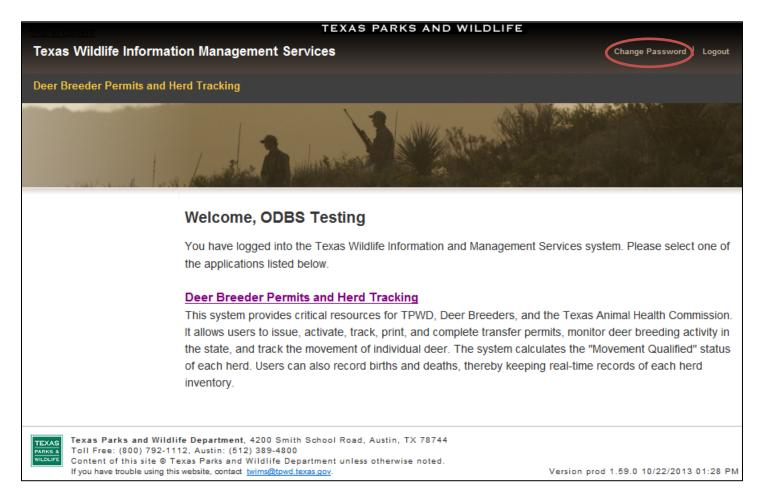
- **1.** For security purposes, Deer Breeder staff cannot view user account passwords. If you think you have forgotten your password, it will have to be reset.
- 2. On the login screen, enter the email address you have registered with TPWD in the box labeled "Login Name." Leave the "Password" field blank.
- 3. Click "Forgot Password." This will reset your current password.



- **4.** You will receive an email from TWIMS that will include a temporary password; retrieve this password, and return to the TWIMS login screen.
- 5. Enter your login name and the temporary password that was emailed to you. Enter the temporary password exactly as it appears in the email.
- 6. Once you have successfully logged in, you will be prompted to change your password. Enter a new password in the space provided. Verify all other personal information listed on the screen, and make any updates that may be needed.
- **7.** Click "Submit" at the very bottom of the page. The "My Profile" page will load. If there are no other changes to make to your personal information, click "Main" in the upper right corner of the page to proceed to the main menu.

#### Change Password:

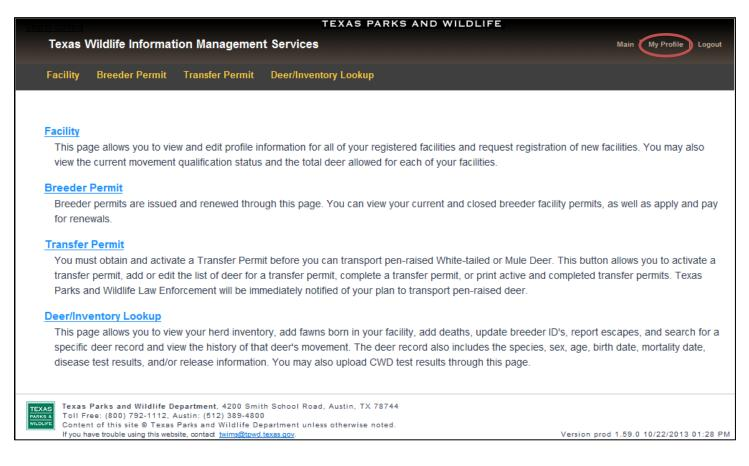
- **1.** Log in to TWIMS using the email address you have registered with TPWD for your "Login Name" and your current password.
- 2. On the main page (before clicking "Deer Breeder Permits and Herd Tracking"), click on "Change Password" in the upper right hand corner of the screen.



- **3.** On the next page that appears, review the "Password Tips" section, and then enter your desired new password. Passwords are case sensitive.
- **4.** Click "Change." You will receive an email from TWIMS notifying you that the password has been changed.

#### **Update Contact Information:**

- 1. Log in to TWIMS.
- 2. Click "Deer Breeder Permits and Herd Tracking."
- 3. Click "My Profile" in the top right hand corner.



**4.** Edit any information you wish to change on the next screen that appears, and then click "Submit."

\*<u>Note:</u> If you change your email address, your login name will change accordingly, requiring you to use the updated email address when logging in to TWIMS. Your password will remain unchanged when updating your email address.

#### **FACILITY INFORMATION**

#### View Facility Information:

- 1. Click on the "Facility" tab.
- 2. Click on the appropriate facility ID.

ly Facilities							
Total facilities found: 1							
Facility Name	Facility ID		Facility Type	TPWD Facility Status	TAHC Status	Movement Qualified Status	
TPWD Special II-D	<u>3531D</u>	Travis	DMP Site	Current		NMQ	
TPWD Special-D	<u>2811D</u>	Travis	DMP Site	Current		MQ	
TPWD Special II-M	<u>3531M</u>	Travis	Medical Facility	Current		NMQ	
TPWD Special-M	<u>2811M</u>	Travis	Medical Facility	Current		MQ	
TPWD Special II-N	<u>3531N</u>	Travis	Nursing Facility	Current		NMQ	
TPWD Special-N	<u>2811N</u>	Travis	Nursing Facility	Current		MQ	
TPWD Special 1000-	R <u>5210R</u>	Travis	Release Site	Current		NMQ	
TPWD Special II-R	<u>3531R</u>	Travis	Release Site	Current		NMQ	
TPWD Special III-R	<u>3750R</u>	Travis	Release Site	Current		MQ	
TPWD Special IV-R	<u>3879R</u>	Travis	Release Site	Current		MQ	
TPWD Special-R	<u>2811R</u>	Travis	Release Site	Current		MQ	
TPWD Special	2811B	Travis	TX Breeder Facility	Expired		NMQ	
View Current Unused	Unique Numb	ers for Select One Submit	×				
Request more	1 - C	Many?	×				

**3.** Review the information displayed on the next screen that appears. You can review your release site's registered acreage and Class.

Skip to conten	TEXAS PARKS AND WILDLIFE	Main   My Profile   Logout
Facility		
Facility		
My Facil	ities / Facility Search	
Facility	Information	
Breed	der/Owner ODBS Testing Breeder Serial Number	TX0000
	Facility Name TPWD Special III-R Facility ID 3750R	
	Excility Type Release Site	
	Total Ranch Acreage 150	
	No Plat File found	
	Upload Plat File Browse No file selected.	
	Primary (majority) County Travis	
	Nearest City/Town Manchaca	
	Direction from town N	
	Miles from town 1	
	On Hwy/Rd Manchaca	
	Address Line 1 1 mi N of Manchaca on Manchaca	
	Line 2	
	City Austin	
	State TX	
	Zip 78748 Latitude Longitude	
Statu	IS	
	LE Inspection Date <u>View Herd Inventory</u>	
	Movement Qualified Status Movement Qualified	
	Transfer Category Class 1 Release Site Help	
	TPWD Facility Status Current	
	TAHC Status	
	Fever Tick Zone No	
	TAHC Anniversary Date	
	CWD Enrollment Species	
	CWD Herd No	
	Submit	
RKS & TOILF	s Parks and Wildlife Department, 4200 Smith School Road, Austin, TX 78744 ree: (800) 792-1112, Austin: (512) 389-4800	
Conte	ent of this site © Texas Parks and Wildlife Department unless otherwise noted. 』have trouble using this website, contact <u>twims@pwd.texas.gov</u> .	Version prod 2.10.1 12/15/2015 05:04 PM
1		

#### TRANSFER PERMITS

#### View All Transfer Permit Records for Your Facility(s):

- **1.** Click the "Transfer Permit" tab.
- 2. Leave all fields blank in the section titled "Search for an Existing Transfer Permit." Click "Search."

				TEXAS PARI	KS AND WILDLI	FE	
Texas Wildlif	fe Informa	tion Managemer	nt Servi	ices			Main   My Profile   Logout
Facility Breed	ler Permit 🌘	Transfer Permit	Deer/Inve	entory Lookup			
				Click Here to Activate	a New Transfer Pe	ermit	
Search for an Ex	isting Transf	fer Permit					Hide «
Sour	rce Facility ID			Source Facility Name			
Destinati	tion Facility ID			Destination Facility Name			
P	ermit Number			Confirmation Number			
Source F	acility County	All	•	Source Facility CWD Zone	All	-	
Destination F	acility County	All	•	Destination Facility CWD	All	-	
				Zone			
1	Permit Status	Activated	(E)				
		Overdue Completed	*				
				Search Clear Search	h		
TEXAS Texas Parks and	d Wildlife Depar	rtment, 4200 Smith School	Road, Austi	In, TX 78744			
Toll Free: (800)	792-1112, Austin Ite © Texas Park						Version beta 1.59.27 11/13/2013 09:02 AM

- 3. The page that loads will display every transfer permit TPWD has on file for all facilities for which the customer is either an owner and/or agent. The list will order the permits sequentially based on Effective Date/Time with the most recent transfer permit listed first. Up to 10 transfer permits will be displayed per page; numerous pages will load if necessary.
- **4.** You can export a list of all transfer permits to an Excel spreadsheet or to a PDF document for easy printing by clicking on the appropriate button at the bottom of the page.
- **5.** To view a specific transfer permit, locate it in the list and click "View." (see screen shot, next page)

#### (Continued) View All Transfer Permit Records for Your Facility(s):

Lexas VVIIdlite Intor			TEXAS PAR	KS AND WILDLIFE				
	rmation Manage	ement Services					Main   My Profile	Lo
Facility Breeder Per	mit Transfer Pe	rmit Deer/Inventory	Lookup					
		Click	Here to Activate a N	ew Transfer Permit				
Search for an Existing	Fransfer Permit							ŀ
Source Facili	ty ID		Source Facility Name					
Destination Facili	ty ID		Destination Facility Name					
Permit Nun	nber		Confirmation Number					
Source Facility Co	unty All	•	Source Facility CWD Zone	All 🔻				
Destination Facility Co		-	Destination Facility CWD	All 🔻				
			Zone					
Permit Sta	atus Activated Overdue	<b>(</b> )						
	Completed	-						
lease click on the View	/Edit link below to	Searc	h Clear Search					
earch Results: 122 Trans	fer Permits	view or edit a permit.	<b>_</b>	Doctination Owner Eacility	Statue	Action		
Please click on the View. earch Results: 122 Trans Confirmation Number	fer Permits <u>Permit Number</u>	view or edit a permit.	Source Owner Facility	Destination Owner Facility	<u>Status</u>	Action		
Search Results: 122 Trans Confirmation Number 42170	fer Permits Permit Number 1104201558040513	view or edit a permit. Effective Date/Time 12/14/2012 12:00 AM	Source Owner Facility TPWD Special	TPWD Special-R	Cancele	View		
Gearch Results: 122 Trans Confirmation Number 42170 42269	fer Permits Permit Number 1104201558040513 1105041513500475	view or edit a permit. Effective Date/Time 12/14/2012 12:00 AM 12/14/2012 12:00 AM	Source Owner Facility TPWD Special TPWD Special	TPWD Special-R TPWD Special-R	Canceled Canceled	View View		
Search Results: 122 Trans	fer Permits Permit Number 1104201558040513 1105041513500475 1105041524280605	Effective Date/Time           12/14/2012 12:00 AM           12/14/2012 12:00 AM           12/14/2012 12:00 AM	Source Owner Facility TPWD Special TPWD Special TPWD Special	TPWD Special-R TPWD Special-R TPWD Special-R	Canceled Canceled Canceled	View View View		
Gearch Results: 122 Trans Confirmation Number 42170 42269	fer Permits Permit Number 1104201558040513 1105041513500475 1105041524280605 1210161345340000	view or edit a permit. Effective Date/Time 12/14/2012 12:00 AM 12/14/2012 12:00 AM	Source Owner Facility TPWD Special TPWD Special	TPWD Special-R TPWD Special-R	Canceled Canceled	View View View View		
Gearch Results: 122 Trans Confirmation Number 42170 42269	fer Permits  Permit Number  1104201558040513  1105041513500475  1105041524280605  1210161345340000  1209281003110000	Effective Date/Time           12/14/2012 12:00 AM           12/14/2012 12:00 AM           12/14/2012 12:00 AM           10/17/2012 04:30 PM	Source Owner Facility TPWD Special TPWD Special TPWD Special TPWD Special	TPWD Special-R TPWD Special-R TPWD Special-R TPWD Special-R	Canceled Canceled Canceled Canceled	View View View View View		
Gearch Results: 122 Trans Confirmation Number 42170 42269	fer Permits  Permit Number  1104201558040513  1105041513500475  1105041524280605  1210161345340000  1209281003110000  1208091143290000	Effective Date/Time           12/14/2012 12:00 AM           12/14/2012 12:00 AM           12/14/2012 12:00 AM           12/14/2012 12:00 AM           10/17/2012 04:30 PM           09/28/2012 10:30 AM	Source Owner Facility TPWD Special TPWD Special TPWD Special TPWD Special TPWD Special	TPWD Special-R TPWD Special-R TPWD Special-R TPWD Special-R TPWD Special-N	Canceled Canceled Canceled Canceled Canceled	View View View View View View		
Gearch Results: 122 Trans Confirmation Number 42170 42269	fer Permits  Permit Number  1104201558040513  1105041513500475  1105041524280605  1210161345340000  1209281003110000  1208091143290000  1205090952140000	Effective Date/Time           12/14/2012 12:00 AM           12/14/2012 12:00 AM           12/14/2012 12:00 AM           12/14/2012 12:00 AM           10/17/2012 04:30 PM           09/28/2012 10:30 AM           08/09/2012 01:00 PM	Source Owner Facility TPWD Special TPWD Special TPWD Special TPWD Special TPWD Special TPWD Special	TPWD Special-R TPWD Special-R TPWD Special-R TPWD Special-R TPWD Special-N TPWD Special-R	Canceled Canceled Canceled Canceled Canceled	View View View View View View View		
Gearch Results: 122 Trans Confirmation Number 42170 42269 42270	fer Permits  Permit Number  1104201558040513  1105041513500475  1105041524280605  1210161345340000  1209281003110000  1208091143290000  1205090952140000  1202271059400800	Effective Date/Time           12/14/2012 12:00 AM           12/14/2012 12:00 AM           12/14/2012 12:00 AM           12/14/2012 12:00 AM           10/17/2012 04:30 PM           09/28/2012 10:30 AM           08/09/2012 01:00 PM           05/09/2012 10:00 AM	Source Owner Facility TPWD Special TPWD Special TPWD Special TPWD Special TPWD Special TPWD Special TPWD Special	TPWD Special-R TPWD Special-R TPWD Special-R TPWD Special-R TPWD Special-R TPWD Special-R TPWD Special-R	Canceled Canceled Canceled Canceled Canceled Canceled	View View View View View View View		
Gearch Results: 122 Trans Confirmation Number 42170 42269 42270	fer Permits  Permit Number  1104201558040513  1105041513500475  120041524280605  1210161345340000  1209281003110000  1208091143290000  1205090952140000  1202271059400800  1108151220420000	Effective Date/Time           12/14/2012 12:00 AM           12/14/2012 12:00 AM           12/14/2012 12:00 AM           12/14/2012 12:00 AM           10/17/2012 04:30 PM           09/28/2012 10:30 AM           08/09/2012 01:00 PM           05/09/2012 10:00 AM           02/27/2012 11:00 AM	Source Owner Facility TPWD Special TPWD Special TPWD Special TPWD Special TPWD Special TPWD Special TPWD Special TPWD Special	TPWD Special-R TPWD Special-R TPWD Special-R TPWD Special-R TPWD Special-N TPWD Special-R TPWD Special-R TPWD Special-R	Canceled Canceled Canceled Canceled Canceled Canceled Canceled	View View View View View View View View		
Gearch Results: 122 Trans Confirmation Number 42170 42269 42270	fer Permits  Permit Number  1104201558040513  1105041513500475  120041524280605  1210161345340000  1209281003110000  1208091143290000  1205090952140000  1202271059400800  1108151220420000	Effective Date/Time           12/14/2012 12:00 AM           12/14/2012 12:00 AM           12/14/2012 12:00 AM           12/14/2012 12:00 AM           10/17/2012 04:30 PM           09/28/2012 10:30 AM           08/09/2012 01:00 PM           05/09/2012 10:00 AM           02/27/2012 11:00 AM           08/15/2011 12:25 PM           08/09/2011 02:30 PM	Source Owner Facility TPWD Special TPWD Special TPWD Special TPWD Special TPWD Special TPWD Special TPWD Special TPWD Special TPWD Special	TPWD Special-R TPWD Special-R TPWD Special-R TPWD Special-R TPWD Special-R TPWD Special-R TPWD Special-R TPWD Special-R TPWD Special-R	Canceled Canceled Canceled Canceled Canceled Canceled Canceled Canceled	View View View View View View View View		
Gearch Results: 122 Trans Confirmation Number 42170 42269 42270	fer Permits  Permit Number  1104201558040513  1105041513500475  1210161345340000 1209281003110000 1208091143290000 1205090952140000 1202271059400800 1108151220420000 11080815150000000	<pre>//www.oreditapermit.</pre> Effective Date/Time▲ 12/14/2012 12:00 AM 12/14/2012 12:00 AM 12/14/2012 12:00 AM 10/17/2012 04:30 PM 09/28/2012 10:30 AM 09/28/2012 01:00 PM 05/09/2012 01:00 PM 05/09/2012 11:00 AM 08/15/2011 12:25 PM 08/09/2011 02:30 PM of 13 << 1 2 3	Source Owner Facility         TPWD Special         3 4 5 6 7 8 9 10 ≥ ≥	TPWD Special-R TPWD Special-R TPWD Special-R TPWD Special-R TPWD Special-N TPWD Special-R TPWD Special-R TPWD Special-R TPWD Special-R TPWD Special-R	Canceled Canceled Canceled Canceled Canceled Canceled Canceled Canceled	View View View View View View View View		
Gearch Results: 122 Trans Confirmation Number 42170 42269 42270	fer Permits  Permit Number  1104201558040513  1105041513500475  1210161345340000 1209281003110000 1208091143290000 1205090952140000 1202271059400800 1108151220420000 11080815150000000	Effective Date/Time           12/14/2012 12:00 AM           12/14/2012 12:00 AM           12/14/2012 12:00 AM           12/14/2012 12:00 AM           10/17/2012 04:30 PM           09/28/2012 10:30 AM           08/09/2012 01:00 PM           05/09/2012 10:00 AM           02/27/2012 11:00 AM           08/15/2011 12:25 PM           08/09/2011 02:30 PM	Source Owner Facility         TPWD Special         34 5 6 7 8 9 10 ≥ ≥	TPWD Special-R TPWD Special-R TPWD Special-R TPWD Special-R TPWD Special-N TPWD Special-R TPWD Special-R TPWD Special-R TPWD Special-R TPWD Special-R	Canceled Canceled Canceled Canceled Canceled Canceled Canceled Canceled	View View View View View View View View		
earch Results: 122 Trans Confirmation Number 42170 42269 42270 43973	fer Permits	view or edit a permit.         Effective Date/Time▲         12/14/2012 12:00 AM         12/14/2012 12:00 AM         12/14/2012 12:00 AM         10/17/2012 04:30 PM         09/28/2012 10:30 AM         08/09/2012 01:00 PM         05/09/2012 01:00 PM         05/09/2012 10:00 AM         02/27/2012 11:00 AM         08/15/2011 12:25 PM         08/09/2011 02:30 PM         of 13 ≤≤ ≤ 1 2 3         Export to Ex         0 Smith School Road, Au	Source Owner Facility         TPWD Special         Special         TPWD Special         Cel	TPWD Special-R TPWD Special-R TPWD Special-R TPWD Special-R TPWD Special-N TPWD Special-R TPWD Special-R TPWD Special-R TPWD Special-R TPWD Special-R	Canceled Canceled Canceled Canceled Canceled Canceled Canceled Canceled	View View View View View View View View		

\*<u>Note:</u> There are numerous options available under "Search for an Existing Transfer Permit" that allow you to search for only the transfer permit(s) you want to view. A copy of any transfer permit can be printed for your records. Please see page 21 for instructions on printing copies of transfer permits.

#### Search for a Specific Transfer Permit:

- **1.** Click on the "Transfer Permit" tab.
- 2. The "Search for an Existing Transfer Permit" section allows you to search for transfer permits using any of the fields provided. It is best to use as little information as possible to find a specific transfer permit. For example, try searching for a transfer permit using only the Confirmation Number (the last 5 digits of the Permit Number). Misspelled names will prevent a successful search.

Texas Wildlife Informa	tion Management Serv	ices	Main   MyProfile   Logou
Facility Breeder Permit	Transfer Permit Deer/Inv	rentory Lookup	
		Click Here to Activate a New Transfer Permit	
Search for an Existing Transf	fer Permit		Hide «
Source Facility ID Destination Facility ID Permit Number Source Facility County Destination Facility County Permit Status		Source Facility Name Destination Facility Name Confirmation Number Source Facility CWD Examples and All and	
Toll Free: (800) 792-1112, Austin	is and Wildlife Department unless othe		Version beta 1.59.27 11/13/2013 09:02

- Transfer permits can also be searched for based on "Permit Status." For example, selecting "Activated" in the "Permit Status" section and clicking "Search" will allow you to view all of the currently activated transfer permits for your facility(s).
- **4.** If you are having trouble finding a transfer permit, leave all fields blank, then click "Search." This will display all of the transfer permits for any facility(s) for which you are an owner and/or agent.

\*<u>Note:</u> You must be the owner or an agent for the source or destination facility in order to view a transfer permit.

#### Request to Activate a Transfer Permit:

- **1.** Click on the "Transfer Permit" tab.
- 2. Click "Click Here to Activate a New Transfer Permit."

Skip	to content		TEXAS PAR	KS AND WILD	LIFE	
	Texas Wildlife Informat	tion Management Serv	ices			Main   MyProfile   Logout
	Facility Breeder Permit	Transfer Permit Deer/Inv	entory Lookup			
			Click Here to Activate	a New Transfer	Permit	
	Search for an Existing Transf	er Permit				Hide «
	Source Facility ID		Course Freelike Name			
	Destination Facility ID		Source Facility Name Destination Facility Name			
	Permit Number		Confirmation Number			
	Source Facility County		Source Facility CWD Zone	All	<b>T</b>	
	Destination Facility County	All	Destination Facility CWD	All	•	
			Zone			
	Permit Status	Activated  Overdue				
		Completed T				
			Search Clear Searc	h		
TEX	Toll Free: (800) 792-1112, Austin	tment, 4200 Smith School Road, Ausi (; (512) 389-4800 s and Wildlife Department unless othe				
WILD	If you have trouble using this website, cont		TWIGE HULEU.			Version beta 1.59.27 11/13/2013 09:02 AM

**3.** Enter the effective date and time that indicates when the transfer permit will become activate (see screen shot, next page).

\*<u>Note:</u> When selecting a date from the calendar tool, the time is automatically set to 12:00 PM; adjust this time as needed. *The effective date and time for the transfer permit must be in the future.* The Time/Date format is very specific and must be entered as mm/dd/yy hh:mm AM/PM (e.g. 11/13/13 12:15 PM).

**4.** Enter the Source and Destination Facility ID and the appropriate county in the spaces provided.

\*<u>Note:</u> A Facility ID consists of numbers and a letter at the end to designate the type of facility (e.g. 1234B is a breeder facility, 1234R is a release site, 1234D is a DMP site, 1234N is a nursing facility). Both the number and letter associated with the Facility ID must be entered when activating a transfer permit.

- 5. Click on "Check Data."
- 6. If there are any errors in the information submitted, they will be displayed at the top of the page or next to the error after clicking "Check Data." Correct any errors that are indicated.

Ship to content TEXAS PARKS AND WILDLIFE	
Deer Breeder Permits and Herd Tracking	Main   Logout
Facility Breeder Permit Transfer Permit Deer/Inventory Lookup	
Transfer Permit List	
Issue/Activate a New Transfer Permit	
Transfer Permit Instructions	
This procedure will issue (and activate) a Transfer Permit which will be valid for transporting deer from the Source Facility during the 48 hour period beginning with the Effective Date/Time.	to the Destination Facility
Effective Date/Time * 11/13/13 12:15 PM	
Source Facility ID * 2811B County * Travis -	
Destination Facility     Facility ID *     5210R       County *     Travis	
Check Data Cancel	
Texas       Parks and Wildlife Department, 4200 Smith School Road, Austin, TX 78744         Toll Free: (800) 792-1112, Austin: (512) 389-4800         Content of this site © Texas Parks and Wildlife Department unless otherwise noted.         If you have trouble using this website, contact         twins       test@tpwd.texas.gov.	ta 1.59.27 11/13/2013 09:02 AM

**7.** If the requested transfer will result in a downgrade of the destination facility's Transfer Category or Class, a warning will be displayed in a pop-up window. Read the information displayed and click "OK" to close the pop-up window.

\*<u>Note:</u> If you are the person requesting the transfer permit and <u>your facility will</u> <u>be downgraded</u> you will see a pop-up window similar to the one below. If you click "Submit and Approval" and the transfer permit is accepted and activated by the other facility, your facility's Transfer Category or Class will be downgraded.

to content			TEXAS PARKS	AND WILDLIFE	
er Bree	der Permits	and Herd Tracking	g .		
Facility	Breeder Per	mit Transfer Permit	Deer/Inventory Lookup	Help	
Transfor P	Parmit List > Vi	iew Permit Details			
riunsier i	<u>ernit List</u> × <u>vi</u>	ew r en me Detans			
			Edit Transfer	Permit	
Permit Nui Permit Sta	mber: atus: Pending				
Effective	Date/Time				
		Date/Time 08/20	0/2015 06:00 PM		
Source F	acility				
		Facility ID 52108	В		
		Category Downgrade Warni	ing		×
	Tra	WARNING: The request	sted transfer permit will lowe	r your Transfer Category for 2	811B
		to the Transfer Category	ry of the source facility if you	activate this transfer permit.	
	Breede	Please review the Trans	sfer Category rules and req		
		Explanation of New Tra	ansfer Permit and Release S	<u>Bite Procedures</u> .	
	F			knowledge that you understar	
	TAHC C			tion of this transfer permit and ansfer Category. If you do not y	
Destinati	on Facility		ermit, click "Decline" on the fo	2	
bootingt	onraointy				
			OK		
	Tra	IISICI Category Categ	901Y 1		
		Breeder ODBS	5 Testing		
	Breeder	Serial Number TX000	00		
		Facility TPWD	D Special		
	F	acility Acreage 8			
	TAHC C	WD Herd Status			
Accept I	Permit De	cline Permit Exit			
			School Road, Austin, TX 78744		
Content	t of this site © Te		rtment unless otherwise noted.		
u have troub	ble using this web	site, contact twims test@tpw	wd. texas .go v.		Version dev 1.70.465 08/19/2015 02:

- **8.** Each facility's Transfer Category or Class is displayed on the following screen. Review the information for accuracy.
- **9.** Click "Submit for Approval" to notify the other facility of your request to activate a transfer permit.

Stip to content TEXAS PARKS AND WILDLIFE	
Deer Breeder Permits and Herd Tracking	Main   Logout
Facility Breeder Permit Transfer Permit Deer/Inventory Lookup Help	
Transfer Permit List	
Issue/Activate a New Transfer Permit	
Transfer Permit Instructions	
This procedure will issue (and activate) a Transfer Permit which will be valid for transporting deer from the Source F Destination Facility during the 48 hour period beginning with the Effective Date/Time.	acility to the
Effective Date/Time	
Date/Time * 8/20/15 05:00 PM	
Source Facility	
Facility ID* 2811b	
County * Travis	
Breeder ODBS Testing	
Breeder Serial Number TX0000	
Facility TPWD Special	
Facility Acreage 8	
TAHC CWD Herd Status	
Destination Facility	
Facility ID * 5210b	
County * Travis	
Transfer Category Category 3	
Breeder ODBS Testing	
Breeder Serial Number TX0000	
Facility TPWD Special 1000	
Facility Acreage 1	
TAHC CWD Herd Status	
Check Data Submit For Approval Cancel	
Texas Parks and Wildlife Department, 4200 Smith School Road, Austin, TX 78744	
Toll Free: (800) 792-1112, Austin: (512) 389-4800 Content of this site © Texas Parks and Wildlife Department unless otherwise noted.	
If you have trouble using this website, contact twims test@tpwd.texas.gov. Version dev 1.70	.465 08/19/2015 02:34 PM

- **10.** Click "OK" to close the pop-up window that appears. The transfer permit status will be set to "Pending" until it is approved or declined by the other facility.
- **11.** You will be notified via email when the transfer permit has been accepted or declined by a representative of the other facility.

			TEXAS PARKS	AND WILDLIFE	
er Bree	der Permits and	d Herd Tracking			
Facility	Breeder Permit	Transfer Permit	Deer/Inventory Lookup	Help	
• Succe	essfully created				
Transfer F	Permit List > <u>View Pe</u>	ermit Details			
			Edit Transfer	Permit	
Permit Nu	mber		Luit Hunster	1 office	
	atus: Pending				
Effective	Date/Time				
		Date/Time 08/21	1/2015 12:00 PM		
Source F	acility				
		Facility ID 2811	Ь		
		County Travis	13 1		
	Transfe	r Cate Submit For Ap	oproval	X	
		Bre The owner	or an agent from 3531R m	ust approve this transfer	
	Breeder Seri	ial Nu before it is	legal to transport deer.		
		Fa			
	Facili	ty Acr	ок		
	TAHC CWD H	lerd Status			
Destinati	on Facility				
		Facility ID 3531	r.		
		County Travis	5		
	Transfe	r Category Class	2 Release Site		
		Breeder ODBS	Testing		
	Breeder Ser	ial Number TX000	00		
		Facility TPWD	) Special II-R		
	Facili	ty Acreage 100			
	TAHC CWD H	lerd Status			
Accept	Permit Decline	Permit Exit			
Towner	Parks and Wildlife Dor	artmant 4200 Smith C	chool Road, Austin, TX 78744		
Toll Fre	e: (800) 792-1112, Austi	in: (512) 389-4800			
		arks and Wildlife Depart ontact <u>twims test@tp</u> w	tment unless otherwise noted.		Version dev 1.70.465 08/19/2015 02:3

\*<u>Note:</u> The transfer permit is <u>NOT VALID</u> until it has been accepted by the other facility.

#### Accept or Decline a Transfer Permit:

\*<u>Note:</u> If a transfer permit is not accepted or declined by the requested effective date/time, the transfer permit will become expired and you will not be authorized to transport breeder deer. A new transfer permit will need to be created and accepted in order to transport breeder deer.

- 1. Click on the "Transfer Permit" tab.
- 2. Search for the transfer permit that is pending approval using any of the options available under "Search for a Specific Transfer Permit" (see page 12 for instructions on finding a transfer permit).

3. Click "Edit" next to the appropriate transfer permi
--

			Т	EXAS PARKS AND WILDLIFE	
Texas Wildlife Information M	anagement Services				Main   Ny Profile   Lo
Facility Breeder Permit Transf	er Permit Deer/Inventor	ry Lookup Help			
	Click Here to Activ	vate a New Transfer Pe	ermit		
Search for an Existing Transfer Per	nit				ide -
Source Facility ID Destination Facility ID Destination Facility ID Permit Number Source Facility County Al Destination Facility County Al Permit Status Overdt Expire Partice Please click on the View/Edit link bel	re-Completed	Clear Search	Source Facility Name Destination Facility Name Confirmation Number Source Facility CW/D Zone Destination Facility CW/D Zone		
Search Results: 3 Transfer Permits Confirmation Number Permit Num			Contraction of the second second	Status Action	
			TPWD Special II-R	Pending View Edit	
	08/21/2015 12:00 PM 08/20/2015 06:00 PM	and the second se	TPWD Special II-R TPWD Special	Pending View Edit	
Texas Parks and Wildlife Department. 4	Export to Excel	xport to PDF	Trwb Special	Perioning View Colt	
Toll Free (800) 792-1112, Austin. (512): Content of this site @ Texas Parks and W have trouble using this website, contact two	189-4800 Idlife Department unless otherwis				Vemion Sev 1.70.465 08/19/2015 02

4. If the requested transfer permit will cause your facility's Transfer Category or Class to be downgraded, you will see a pop-up window warning you of the downgrade (see screen shot on next page). Carefully review the information displayed. Click "OK" to close the pop-up window.

#### (Continued) Accept or Decline a Transfer Permit:

Skip to content		TEXAS PARKS AND WILDLIFE	
Deer Breeder Perm	nits and Herd Tracking		
<u>Transfer Permit List</u> >	View Permit Details		
		Edit Transfer Permit	
Permit Number: Permit Status: Pendin	g		
Effective Date/Time	Date/Time 08/2	1/2015 09:05 PM	
Source Facility	Transfer Categor Transfe Please review th	requested transfer permit will lower your Transfer Category for 3531B to the y of the source facility if you activate this transfer permit. e Transfer Category rules and requirements by clicking here: <u>Explanation of</u>	
	eeder Seri By clicking "Acc Transfer Categor to abide by the r	rmit and Release Site Procedures. ept" on the following screen, you acknowledge that you understand your y will be downgraded upon activation of this transfer permit and you agree equirements for your new Transfer Category. If you do not wish to activate nit, click "Decline" on the following screen.	
Destination Facility			
	County Travi	is	
	Transfer Category Cate		
D.v.	Breeder ODB: eeder Serial Number TX00	-	
ВП	Facility TPW		
	Facility Acreage 8		
TAI	HC CWD Herd Status		
Accept Permit	Decline Permit Exit		
Toll Free: (800) 792 WIDLIFE Content of this site	/ildlife Department, 4200 Smith S 2-1112, Austin: (512) 389-4800 © Texas Parks and Wildlife Depart website, contact <u>twims test@tpw</u>	ment unless otherwise noted.	Version beta 2.2.291 08/20/2015 03:44 PM

- **5.** Review the effective date/time, source and destination facility information, and the source and destination Transfer Category information for accuracy.
- 6. If the information is correct and you want to proceed with the transfer of breeder deer, click "Accept Permit" to accept and activate the transfer permit. Please note that if the source facility has a lower Transfer Category than the destination facility, the Transfer Category of the destination facility will be downgraded upon clicking "Accept Permit."
- 7. If the information is incorrect or you do not want proceed with the transfer of breeder deer, click "Decline Permit."
- 8. To return to this screen at a later time, click "Exit."

#### (Continued) Accept or Decline a Transfer Permit:

Skip	to content			TEXAS PA	RKS AND WILDLIFE	
De	er Breed	ler Permits and	Herd Tracking			Main   Logout
	Facility	Breeder Permit	Transfer Permit	Deer/Inventory Lookup	Help	
	<u>Transfer P</u>	ermit List > <u>View Peri</u>	<u>mit Details</u>			
				Edit Tran	sfer Permit	
	Permit Nur Permit Sta	nber: tus: Pending				
	Effective	Date/Time				
1			Date/Time 08/21	/2015 09:05 PM		
	Source Fa	acility				
			Facility ID 5210			
			County Travis			
		Transfe	er Category Categ			
		Broador So	rial Number TX000	2		
		breeder Ser	Facility TPWD			
		Facil	ity Acreage 1	Special 1000		
		TAHC CWD I				
	Destinati	on Facility				
			Facility ID 3531	3		
			County Travis			
		Transfe	er Category Categ	jory 2		
			Dieceler ODBS	Testing		
		Breeder Ser	rial Number TX000	00		
			Facility TPWD	Special II		
			ity Acreage 8			
		TAHC CWD	Herd Status			
(	Accept	Permit Decline	Permit Exit	)		
				hool Road, Austin, TX 78744		
WILD		ee:(800)792-1112, Austi t of this site © Texas Par		nent unless otherwise noted.		
lfyd		le using this website, co				Version beta 2.2.291 08/20/2015 03:44 PM

- **9.** If you click "Accept Permit," a confirmation screen will appear that lists the permit status as "Activated." A confirmation number will be provided for the transfer permit. You will be able to begin transporting breeder deer at the effective/date and time of the transfer permit.
- **10.** Options to "Print to PDF", "Edit Deer List", and "Edit Permit" will be available on this page. See instructions on subsequent pages of this document on how to use each of these options.

\***DO NOT** move deer until the transfer permit reaches the specified effective date/time.

\***DO NOT** sign and complete the transfer permit until after the deer have been moved.

#### Print a Copy of a Transfer Permit:

\***Note:** This option is not available until the transfer permit has been activated.

- 1. Click on the "Transfer Permit" tab.
- 2. Search for the transfer permit that you want to print using any of the options available under "Search for a Specific Transfer Permit" (see page 12 for instructions on finding a transfer permit).

De	er Breeder Permits and Herd Trac	TEXAS PARKS AND WILDLIFE Sking Main   Legent
		-
	Facility Breeder Permit Transfer P	ermit Deer/Inventory Lookup
	Transfer Permit List	
		Transfer Permit 1311130000050791
		Confirmation Number: 50791
	Permit Status: Activated	
		Permittee Name: ODBS Testing
	Effective Date/Time	
	Date/Time	11/13/2013 12:15 PM
	Source Facility Facility ID	28118
	County	
		ODBS Testing
	Breeder Serial Number	TX0000
	Facility	TPWD Special
	Facility Acreage	8
	TAHC CWD Herd Status	
	Destination Facility	
	Facility ID	<u>5210R</u>
	County	Travis
	State	TX
	Breeder	ODBS Testing
	Breeder Serial Number	TX0000
	Facility	TPWD Special 1000-R
	Facility Acreage	0
	TAHC CWD Herd Status	
<	Print to PDF Edit Deer List	
	By checking this box, I certify by my sign	ature that the the above information is true and correct and no deer were transferred using this permit.
	Sign this Transfer Permit	
		Cancel Permit
TEX	Texas Parks and Wildlife Department, 42	00 Smith School Road, Austin, TX 78744
PARK	Toll Free: (800) 792-1112, Austin: (512) 3	89-4800
	If you have trouble using this website, contact twin	

- 3. Click "View" next to the appropriate Transfer Permit.
- **4.** Click "Print to PDF." A new window will open that displays the transfer permit in a printer-friendly format. Print the page(s) that open.

\*<u>Note:</u> Before transporting any breeder deer, make sure to print a hard copy of the transfer permit or save a PDF copy on a mobile device. The transfer permit must list all the breeder deer being moved and must be able to be provided to a Game Warden on request.

#### Edit Deer List for a Transfer Permit:

\*Note: This option is not available until the transfer permit has been activated.

- **1.** Click on the "Transfer Permit" tab.
- 2. Search for the transfer permit that requires editing using any of the options available under "Search for a Specific Transfer Permit" (see page 12 for instructions on finding a transfer permit).
- 3. Click "View" next to the appropriate transfer permit.
- 4. Click "Edit Deer List."

	TEXAS PARKS AND WILDLIFE
er Breeder Permits and Herd Tra	icking Main   Lo
Facility Breeder Permit Transfer	Permit Deer/Inventory Lookup
Transfer Permit List	
	Transfer Permit 1311130000050791
	Confirmation Number: 50791
Permit Status: Activated	
	Permittee Name: ODBS Te
Effective Date/Time	
Date/Time	e 11/13/2013 12:15 PM
Source Facility	
Facility II	) <u>2811B</u>
County	y Travis
Breede	r ODBS Testing
Breeder Serial Numbe	r TX0000
Facility	y TPWD Special
Facility Acreage	2 8
TAHC CWD Herd Statu	5
Destination Facility	
Facility II	) <u>5210R</u>
Count	y Travis
State	a TX
Breede	r ODBS Testing
Breeder Serial Numbe	r TX0000
Facility	Y TPWD Special 1000-R
Facility Acreage	2 0
TAHC CWD Herd Status	5
Print to PDF Edit Deer List	
By checking this box, I certify by my sig	nature that the the above information is true and correct and no deer were transferred using this permit.
Sign this Transfer Permi	t 🗖
	Cancel Permit
Toll Free: (800) 792-1112, Austin: (512)	1200 Smith School Road, Austin, TX 78744 389-4800
	ildlife Department unless otherwise noted.

#### (Continued) Edit Deer List for a Transfer Permit:

5. <u>If the destination facility is a Class III release site</u>, you will see a pop-up window advising you that deer must have their RFID/NUES tag number entered into TWIMS before the deer can be added to the transfer permit. Click "OK" to close the pop-up window.

<u> Transfer Permit List &gt; \</u>	/iew Permit Detail	⇒ <u>Edit Permit</u>	
		Edit Deer List	
Facility Information			
	Permit Num	ber 1508210000063440	
E	ffective Date/Ti	me 08/21/2015 12:00 PM	
	Source Faci	ity TPWD Special	
Source	Transfer Categ	ory Category 1	
	Source Ow	ner ODBS Testing	
1	Destination Faci	ity TPWD Special III-R	
Destination	Transfer Categ	ory Class 3 Release Site	
	Destination Ow	Transfer Category Warning	
Select Deer Source Deer List Unique – Gender – Breed	Jer Id	The Transfer Category for the destination site requires that each deer have an RFID/NUES number assigned to it. Only deer with an RFID/NUES will be displayed in the Source Deer List.	
01LM - F -	H Copy all		

## \*<u>Note:</u> The RFID/NUES tags must be attached to the deer prior to leaving the source facility.

#### (Continued) Edit Deer List for a Transfer Permit:

6. If you are the Destination Facility: Enter the Unique Number of the breeder deer in the space provided, and click "Add Deer to List." Only one Unique Number can be added at a time. Repeat this process for all breeder deer to be transferred.

TEXAS PARKS AND WILDLIFE	
Texas Wildlife Information Management Services	Main   My Profile   Logout
Facility Breeder Permit Transfer Permit Deer/Inventory Lookup	
<u>Transfer Permit List &gt; View Permit Details &gt; Edit Permit</u>	
Edit Deer List	
Facility Information	
Permit Number 1311180000050812	
Effective Date/Time 11/18/2013 05:00 PM	
Source Facility	
Source Owner	
Destination Facility TPWD Special	
Destination Owner ODBS Testing	
Add Deer Unique Number Add to Deer List Save Changes Texas Parks and Wildlife Department, 4200 Smith School Road, Austin, TX 78744 Toll Free: (800) 792-1112, Austin: (512) 389-4800 Content of these Refs and Wildlife Department uples otherwise goted	
Content of this site © Texas Parks and Wildlife Department unless otherwise noted. If you have trouble using this website, contact <u>twims test@towd texas.gov</u> .	Version beta 1.59.49 11/18/2013 04:01 PM

7. Click "Save Changes" once all Unique Numbers have been successfully listed.

#### Complete a Transfer Permit:

- **1.** Click the on "Transfer Permit" tab.
- 2. Search for the transfer permit using any of the options available under "Search for a Specific Transfer Permit" (see page 12 for instructions on finding a transfer permit).
- 3. Click "View" next to the appropriate Transfer Permit.

er Breeder Perr	mits and Herd <sup>•</sup>	Tracking		Main   Lo
Facility Breeder	Permit Transfei	Permit Deer	Invent	ory Lookup
<ul> <li>Successfully update</li> </ul>	atad			
Fransfer Permit List				Transfer Permit 1311130000050791
				Confirmation Number: 50791
Permit Status:	· Activated			Sommander Humber, Sofor
onne otatao.	·······································			Permittee Name: ODBS Tes
Effective Date/Time	e			
	Date/Ti	me 11/13/2013	12:15	PM
Course Facility				
Source Facility	Facility	ID <u>2811B</u>		
		nty Travis		
		der ODBS Testir	ng	
в	reeder Serial Num			
		lity TPWD Speci	al	
	Facility Acrea			
T	AHC CWD Herd Sta	tus		
Destination Facility		ID 5210R		
		nty Travis		
		ate TX		
	Bree	der ODBS Testir	ng	
в	reeder Serial Num		-	
		lity TPWD Speci	al 100	D-R
	Facility Acrea			
T/	AHC CWD Herd Sta	-		
Deer List Unique Number	Breeder's Deer ID	Species	Sex	
-	breeder s beer ib			
01LL		White-Tailed Deer	F	
Print to PDF	Edit Deer Li			
Print to PDP	Edit Deer Li	st		
By checking this bo	ox, I certify by my sig	nature that the th	ie abov	e information is true and correct and all deer have transferred to the named recipient. I further acknowledge t
all deer identified a	above have been pr	operly marked in	accord	lance with §65.607 of the Deer Breeder regulations that the unique number has been properly and legibly
tattooed in the ear	of each deer			
	Sign this Transfer Pe	rmit 🗖		
(	g. and manufel lie			
		_ C	omple	ete Permit
Texas Parks and Wi	IIdiife Department, 4200 -1112, Austin: (512) 389-	) Smith School Road,	Austin, 1	x 78744

- **4.** Verify the deer list is correct, and edit the deer list if necessary (see page 22 for instructions). When the deer list is accurate, scroll to the bottom of the page.
- **5.** Read the statement, click in the box titled "Sign this Transfer Permit," and click "Complete Permit." Print a copy of the completed permit for your records.

\***Note:** A transfer permit's status will automatically update from "Activated" to "Overdue" 48 hours after the specified Effective Date/Time.

#### Cancel a Transfer Permit:

- **1.** Click on the "Transfer Permit" tab.
- 2. Search for the transfer permit using any of the options available under "Search for a Specific Transfer Permit" (see page 12 for instructions on finding a transfer permit).
- 3. Click "View" next to the appropriate transfer permit.
- 4. <u>If there are deer shown in the Deer List, click "Edit Deer List" and remove all of the deer from the Pending Deer List. Click "Save Changes".</u>
- **5.** Return to the "Permit Information" page, check the box next to "Sign this Transfer Permit," and click "Cancel Permit."

2 content	TEXAS PARKS AND WILDLIFE	
er Breeder Permits and Herd Tra	cking	Main   Lo
Facility Breeder Permit Transfer Pe	rmit Deer/Inventory Lookup	
<ul> <li>Successfully updated</li> </ul>		
Transfer Permit List		
	Transfer Permit 131113000050791	
Demuit Officer Activity I	Confirmation Number: 50791	
Permit Status: Activated		Permittee Name: ODBS Te
Effective Date/Time		
	11/13/2013 12:15 PM	
	11/10/2010 12:10 PM	
Source Facility		
- Facility ID	<u>2811B</u>	
County	Travis	
Breeder	ODBS Testing	
Breeder Serial Number	TX0000	
Facility	TPWD Special	
Facility Acreage	8	
TAHC CWD Herd Status		
Destination Facility		
Facility ID	5210R	
County		
State		
Breeder	ODBS Testing	
Breeder Serial Number		
Facility	TPWD Special 1000-R	
Facility Acreage		
TAHC CWD Herd Status		
Print to PDF Edit Deer List		
By checking this box, I certify by my signat	ture that the the above information is true and correct and no deer were transferred using this permit.	
Sign this Transfer Permit		
	Cancel Permit	
Texas Parks and Wildlife Department, 4200 Smil	Ith School Road Austin TX 78744	
Toll Free: (800) 792-1112, Austin: (512) 389-4800 Content of this site © Texas Parks and Wildlife De		
If you have trouble using this website, contact twims test to the		Version beta 1.59.27 11/13/2013 0

\***Note:** A transfer permit can only be canceled if there are no breeder deer listed on the permit.

#### Submit Harvest Log and CWD Test Results for a Release Site:

**<u>\*Note:</u>** Release sites do not have any associated agents. Only the person registered as the release site owner in TWIMS will be able to access the harvest log.

- 1. Click on the "Deer/Inventory Lookup" tab.
- **2.** Find the appropriate release site and click "View" under the column labeled "Harvest Log."

acility B	reeder Permit	Trans	fer Permt Deer/	Inventory	Lookup Help								
lerd Inver	ntory												
earch Result	ts: 11												
acility ID-	<u>Owner</u>	<u>TX #</u>	Facility Name	County	Total Adult Bucks	Total Adult Does	Total Fawns	CWD Test Results	MQ Status	Permit Status	Harvest Log		
811D	ODBS Testing	TX0000	TPWD Special-D	Travis	0	0	0	View	MQ	Current			
811N	ODBS Testing	TX0000	TPWD Special-N	Travis	0	0	0	View	MQ	Current			
811R	ODBS Testing	TX0000	TPWD Special-R	Travis	1088	1687	0	View	MQ	Current	View		
811M	ODBS Testing	TX0000	TPWD Special-M	Travis	0	0	0	View	MQ	Current			
531D	ODBS Testing	TX0000	TPWD Special II-D	Travis	0	0	0	View	NMQ	Current			
531N	ODBS Testing	TX0000	TPWD Special II-N	Travis	0	0	0	View	NMQ	Current			
531R	ODBS Testing	TX0000	TPWD Special II-R	Travis	0	0	0	View	MQ	Current	View		
<u>531M</u>	ODBS Testing	TX0000	TPWD Special II-M	Travis	0	0	0	View	NMQ	Current			
750R	ODBS Testing	TX0000	TPWD Special III-R	Travis	0	0	0	View	MQ	Current	View		
879R	ODBS Testing	TX0000	TPWD Special IV-R	Travis	0	0	0	View	MQ	Current	View		
			Page 1 of 2 1 2	<u>&gt; &gt;&gt;</u>									
Export to	Excel												
earch for D	)eer												
		Deer Uni	que ID										
			Search (	lear Sea	arch								

3. To report a deer that was harvested on the release site, click "Add Harvest."

\*Note: If no deer were harvested during the report period, do not enter any harvest records and click "Complete and Submit Log."

TEXAS PARKS AND WILDLIFE	
Texas Wildlife Information Management Services	Main   My Profile   Logout
Facility Breeder Permit Transfer Permit Deer/Inventory Lookup Help	
Herd Inventory Search > Harvest Log	
Facility Name TPWD Special-R (2811R)         Primary County Travis         Total Pasture Acreage 100         Pasture surrounded by High Fence? Yes         Report Year 2015         Go    To enter harvest data, click Add Harvest. You may leave the harvest page at any time and all entries made will be automatically saved. Once all harvest data is entered, or if there is no harvest Log button and follow the instructions that appear.	it to report, click Complete and Submit
Harvest Log Status: Open	
Harvest Netes: 0 Bucks; 0 Does; 0 Total Deer	
Add Harvest Domplete and Submit Log	
Texas Parks and Wildlife Department, 4200 Smith School Road, Auslin, TX 78744	
Toll Free: (80) 782-112, Austin: (512) 389-4800 Toll Free: (80) 782-112, Austin: (512) 782 Toll Free: (712) 782-112, Austin: (512) 782 Toll Free: (712) 782-112, Austin: (512) 782 Toll Free: (712) 782-112, Austin: (512) 782-112, Austin: (512	
If you have trouble using this websile, contact twims test@tpwd.texas.opy	Version beta 2.9.372 12/11/2015 03:48 PM

**4.** Click on the drop-down menu to indicate if the deer harvested was a breeder deer or a free range deer.

	TEXAS PARKS AND WILDLIFE	
Texas Wildlife Information Management Services		
Facility Breeder Permit Transfer Permit Deer/Inventory Lookup Help		
Herd Inventory Search > Harvest Log		
Facility Name TPWD Special-R (2811R) Primary County Travis Total Pasture Acreage 100 Pasture surrounded by High Fence? Yes Report Year 2015 Co	Enter Harvest	Il harvest data is entered, or if there is no harvest to report, click Complete and Submit
Log button and follow the instructions that appear. Harvest Log Status: Open Harvest Totals: 0 Bucks; 0 Does; 0 Total Deer Add Harvest Complete and Submit Log		
Toll Free; (800) 792-1112, Juain; (812) 389-400           Constraint of this site of Texas Parks and Wildlike Department unless otherwise noted.           If you have trouble using this website, contact <u>tarimates (Browd Lesas con</u> )		Version bete 2.9.37212/11/2016 03:48 PM

5. If the harvested animal was a breeder deer, find the deer's unique number in the drop-down menu. The species, sex, and age fields will be auto-filled when the unique number is selected. Enter the harvest date and indicate if the deer was tested for CWD. When the information is complete and accurate, click "Submit."

- The second	TEXAS PARKS AND WILDLIFE	
Texas Wildlife Information Management Services		
Facility Breeder Permit Transfer Permit Deer/Inventory Lookup Help		
Herd Inventory Search > Harvest Log		
Facility Name TPWD Special-R (2811R) Primary County Travis Total Pasture Acreage 100 Pasture surrounded by High Fence? Yes Report Year 2015 Go	Deer Type Breeder Deer Unique Number 011 • Harvest Date 12/02/2015 • Species WT Sex Buck Age 3.5 Sent For CWD Test? Yes •	Il harvest data is entered, or if there is no harvest to report, click Complete and Submit
Log button and follow the instructions that appear. Harvest Log Status: Open Harvest Totals: 0 Bucks: 0 Does, 0 Total Deer Add Harvest Complete and Submit Log	Submit Cancel	
Texas Parks and Wildlife Department, 4200 Smith School Road, Austin, TX 78744 Toll Free: (800) 782-1112, Austin, (512) 389-4800 Content of this site @ Texas Parks and Wildlife Department unless otherwise noted. If you have touble using this website, context texins: test@tread texas.com		Version bets 2.9.372.12/11/2015.03:48 PM

6. If the harvested animal was a free range deer, enter all requested information and then click "Submit."

Texas Wildlife Information Management Services	TEXAS PARKS AND WILDLIFE	Main   Thy Profile   Logou
Facility Breeder Permit Transfer Permit Deer/Inventory Lookup Help		
Hard Inventory Search > Harvest Log	Enter Harvest	
Facility Name TPWD Special-R (2811R) Primary County Travis Total Pasture Acreage 100 Pasture surrounded by High Fence? Yes Report Year 2015 Go To enter harvest data, click Add Harvest, You may leave the harvest page at any time a Log button and follow the instructions that appear.	Deer Type Free Range Deer Harvest Date Species Select One Sex Buck Doe Age Select One Sent For CWD Test? Select One Submit Jancel II h	Il harvest data is entered, or if there is no harvest to report, click Complete and Submit
Harvest Log Status: Open Harvest Totals: 0 Bucks; 0 Does; 0 Total Deer		
Add Harvest Complete and Submit Log Export to Excel Unique # Date of Harvest Species Sex Age CWD Testing Upload CWD Results Action		
01LJ 12/02/2015 WT Buck 3.5 Yes <u>Upload</u> <u>Remove</u>		
Torses & Parks and Wildlife Department. 4200 Smith Editori Road, Austin, TX 78744 Toli Free: (800) 770-1112. Austin, d512) 359-4800 Content of this site for Trans Parks and Wildlife Department unless otherwise noted. You have footbell using this website content prime reference from torse approx		Version bes 2 : 9.372 1 2/11/2015 03:48

- **7.** A deer that has been successfully reported will appear on the harvest log as shown below.
- **8.** When all harvest records for the season have been successfully reported, click "Complete and Submit Log."

Skip to conter							TEXAS PARKS AND WILDLIFE
Texas	Wildlife Inform	ation Man	agen	nent	Services		Main   My Profile   Logout
Facility	Breeder Permit	Transfer	Permi	it D	eer/Inventory L	ookup Help	
<u>Herd Inv</u>	entory Search > Harv	est Log					
To ente	Prii Total Past ire surrounded by	nary County ure Acreage High Fence Report Year ick Add Har	7 Trav 100 7 Yes 7 201 7 201	5 🔹 You r	may leave the	harvest page at any time a	ind all entries made will be automatically saved. Once all harvest data is entered, or if there is no harvest to report, click Complete and Submit
Harve	st Log Status: Op	en					
	st Totals: 0 Backs						
		te and Subm			port to Excel		
Uniqu						Upload CWD Results Action	
	12/03/2015	WT	Doe	5.5	Yes	Upload Remov	
01LJ	12/02/2015	WT	Buck	3.5	Yes	Upload Remov	<u>e</u>
	s Parks and Wildlife De Free: (800) 792-1112. A			School	Road, Austin, TX	78 744	
WILDLIFE Cont	ent of this site © Texas uble using this website,	Parks and Wildl	ife Depa			oted.	Version beta 2.9.372 12/11/2015 03:48 PM

**<u>\*Note:</u>** You can leave this page at any time and your work will be saved. If you accidentally duplicate information from the harvest log, you may remove the extra entry by clicking "Remove." Once you leave this page, the log will be saved as it was entered

and you will no longer have the option to "Remove" an entry. You can return to the harvest log at any time to continue making entries. Once you click "Complete and Submit Log," no further changes may be made.

**9.** A CWD test report may be uploaded for either a breeder deer or a free range deer once a harvested deer has been entered in TWIMS. Locate the deer in question in the harvest log and click Upload under the column title "Upload CWD Results."

Texas Wild	dlife Informat	ion Man	agem	ent S	Services			Main   My Profile
acility Br	reeder Permit	Transfer I	Permit	De	er/Inventory	Lookup Help		
<u>erd Inventory</u>	<u>/ Search</u> > Harvest	Log						
	F							
		nty Name			ial-R (2811R)			
	Total Pasture							
Pasture su	rrounded by Hig							
	Re	port Year	2015	-	Go			
	rvest data, click	Add Har				e harvest page at any	y time an	d all entries made will be automatically saved. Once all harvest data is entered, or if there is no harvest to report, click Complete and Sut
og button a Harvest Log		Add Har	ns tha	t app		e harvest page at any	/ time and	d all entries made will be automatically saved. Once all harvest data is entered, or if there is no harvest to report, click Complete and Sub
og button a Harvest Log Harvest Tot	rvest data, click and follow the i og Status: Open tals: 0 Bucks; 0	Add Har Instructio	ns tha	t app		e harvest page at any	y time and	d all entries made will be automatically saved. Once all harvest data is entered, or if there is no harvest to report, click Complete and Sut
og button a Harvest Log Harvest Tot Add Harves	rvest data, click and follow the i og Status: Open tals: 0 Bucks; 0 st Complete a	Add Har Instructio Does; 0 To and Subm	ns tha otal Dec it Log	er Exp	port to Excel	e harvest page at any		d all entries made will be automatically saved. Once all harvest data is entered, or if there is no harvest to report, click Complete and Sut
og button a Harvest Log Harvest Tot Add Harves Unique #	rvest data, click and follow the i og Status: Open tals: 0 Bucks; 0 st Complete a	Add Har instructio Does; 0 To and Subm Species	ns tha otal Dec it Log	t app er Exp Age	port to Excel	]		d all entries made will be automatically saved. Once all harvest data is entered, or if there is no harvest to report, click Complete and Sut
og button a Harvest Log Harvest Tot Add Harves Unique # 1	and follow the i and follow the i og Status: Open tals: 0 Bucks; 0 st Complete a Date of Harvest	Add Har Instructio Does; 0 To and Subm Species WT	ns tha otal Dec it Log Sex	Exr Exr Age	port to Excel CWD Testing	J Upload CWD Results	Action	d all entries made will be automatically saved. Once all harvest data is entered, or if there is no harvest to report, click Complete and Sut
og button a Harvest Log Harvest Tot Add Harves Unique # 1	rvest data, click and follow the i og Status: Open tals: 0 Bucks; 0 st Complete a Date of Harvest 12/03/2015	Add Har Instructio Does; 0 To and Subm Species WT	ns tha otal Dec it Log Sex Doe	Exr Exr Age	port to Excel CWD Testing Yes	Upload CWD Results	Action Remove	d all entries made will be automatically saved. Once all harvest data is entered, or if there is no harvest to report, click Complete and Sut
og button a Harvest Lou Harvest Tot Add Harves Unique # 1 01LJ 1	rvest data, click and follow the i g Status: Open tals: 0 Bucks; 0 st Complete of Date of Harvest 12/03/2015 12/02/2015	Add Har instructio Does; 0 To and Subm Species WT WT	ns tha otal Dec it Log Sex Doe Buck	Exr Exr Age 5.5	port to Excel CWD Testing Yes Yes	Upload CWD Results Upload	Action Remove	d all entries made will be automatically saved. Once all harvest data is entered, or if there is no harvest to report, click Complete and Sut
og button a Harvest Log Add Harvest Unique # 1 01LJ 1 Texas Parkt	rvest data, click and follow the i og Status: Open tals: O Bucks; O st Complete a Date of Harvest 12/03/2015 12/02/2015	Add Har nstructio Does; 0 To and Subm Species WT WT	ns tha otal Dec it Log Sex Doe Buck	Exr Exr Age 5.5	port to Excel CWD Testing Yes Yes	Upload CWD Results Upload	Action Remove	d all entries made will be automatically saved. Once all harvest data is entered, or if there is no harvest to report, click Complete and Sut
og button a Harvest Lo Add Harvest Unique # 1 01LJ 1 Texas Parks Toll Free: (8 Content (8	rvest data, click and follow the i g Status: Open tals: 0 Bucks; 0 st Complete of Date of Harvest 12/03/2015 12/02/2015	Add Har nstructio Does; 0 To and Subm Species WT WT trunent, 4200 n: (612) 389- s and Wildli	ns tha otal Dec it Log Sex Doc Buck Smith S 4800	t app Er Ext Age 5.5 3.5 chool I ment u	Ves	Upload CWD Results Upload Upload	Action Remove	d all entries made will be automatically saved. Once all harvest data is entered, or if there is no harvest to report, click Complete and Sut

#### 10. Click "Browse" under the section titled "Select File."

	TEXAS PARKS AND WILDLIFE
Texas Wildlife Information Management Services	Main   My Profile   Logout
Facility Breeder Permit Transler Permit Deer/Inventory Lookup Issue Tracking Report Person Adminis	tration Help
Upload CWD Test Result	
Breeder Deer: Unique Number 01LJ Harvest Date 1203/2015 Species V/T Sex Buck Age 3.6 Enterne Cla: Browne No file selected.	
Upload Cancel	
Totol         Feast Parks and Wildlife Department. 4200 Smith School Road, Austin, TX 75744           Totil Free (tot): 750-7112, Jupon (1512) 200-800         School Road, Austin, TX 75744           Content of the Task Test Road Road Department (unless of meaning noted)         School Road, S	Vectoro 6468 2 (0.373 12) 14/2015 03 02 PM

**11.** In the file browser that appears click on the file that contains the test results. Click "Open" at the bottom of the file browser

exas Wildlife Information Management Services		Main   Ny Profile
acility Breeder Permit Transfer Permit Deer/Inventory Lookup Issue	racking Report Person Administration Help	
	File Upload	
pload CWD Test Result	Libraries + Pictures + + + + Search Pictures      P	
Breeder Deer: Unique Number 01LJ	Organize • New folder 🔠 • 📳 😧	
Harvest Date 12/03/2015 Socies WT	Feventes Pictures library Arrange by: Folder =	
Sex Buck Age 3.5	Bownloads     Barne Date Tags Size Rating     Recent Places     Sample Pictures 2/1/2007 8:55 AM 1 K8 0:0	
Select File: Browse, No file selected.	Closaries         \$17 WD Labeled, Dia         \$123/2013 9:05 AM         22 KS         \$6 G           P Documents         \$17 WD Logo.jpg         \$1/12/2013 9:15 AM         174 KB         C	
	Wate         B. TPWD_Logo_B&W         8/15/2013 909 AM         13 KB         12 KB           Pictures         Pictures         9/19/2012 907 AM         3 KB         12 KB	
proad	Yideos     Wideos     Z/27/2014 7.57 AM     19,710 K8 ↔ ↔	
Texas Parks and Wildlife Department. 4200 Smith School Road, Auslin, TX 78744 Toll Free, (800) 192-1112. Auslin: (5/2) 829-4300 Content of this site B Texas Parks and Wildlife Department unless otherwise noted. If you have mobile using this website, content terms, text@trentfrees.pay	R Connoider + < = = * File game: TPWD_Logojpg * TREE(**	Version trata 2.9, 373 (2/14/20)
	Open  Cancel	

12. Once the file is selected, click "Upload."

TEXAS PARKS AND WILDLIFE	
Texas Wildlife Information Management Services	Main   My Profile   Logout
Facility Breeder Permit Transfer Permit Deerritryoniory Lookup Issue Tracking Report Person Administration Help	
Upload CWD Test Result	
Ereeder Deer: Unique Number 01LJ Harvest Date 12/05/2015 Species WT Sex Buck Age 3.5 Select File:	
Excesses TPWD_Logo.jpg  Upload intol  Torm Parts and Widnis Department 4202 Shinh Stood Road, Autor, 1X 78744 Section of 1750 1712, Autor, (572) 388-400 S	bela 2 9.373 12/14/2015 03 02 PM

13. TWIMS will automatically notify Deer Breeder staff that a new CWD test result has been uploaded for the harvested deer. Deer Breeder staff will review the test result. If any information is missing from the report, it will be deleted from TWIMS so that a complete report can be uploaded. You will receive email notification when a CWD test has been approved or declined.